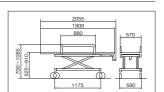


Easy to operate for all users.



# AL-UD-1 (4-Wheel Double Lock Model)

- Material/Aluminum
- Dimension/Total Width 590 x Total Length 1,900 x Total Height 525~910mm
- Casters/ $\phi$ 150mm Double Lock
- Weight/40.2kg
- Method of Height Adjustment/Crank Handle
- Standard Features/Mattress, Irrigator Stand
- Mattress Dimensions/Total Width 500 x Total Length 1,690 x Total Height 50mm



(Tax Included) **¥330,088** 



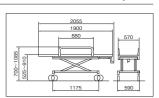




## AL-TUD-1 (Total Lock Model)

Material/Aluminum

- Dimension/Total Width 590 x Total Length 1,900 x Total Height 525~910mm
- Casters/φ150mm Total Lock U-Shaped Model
- Weight/42.8kg
- Method of Height Adjustment/Crank Handle
- Standard Features/Mattress, Irrigator Stand
- Mattress Dimensions/Total Width 500 x Total Length 1,690 x Total Height 50mm



(Tax Included) ¥431,244





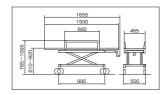


#### \* Pediatric Model of AL-UD-1

# AL-UD-15 (4-Wheel Double Lock Model · Pediatric)

(Tax Included) ¥408,617

- Material/Aluminum
- Dimension/Total Width 500 x Total Length 1,500 x Total Height 610~920mm
- Casters/φ150mm Double Lock
- Weight/34.0kg
- Method of Height Adjustment/Crank Handle
- Standard Features/Mattress, Irrigator Stand
- Mattress Dimensions/Total Width 390 x Total Length 1,300 x Total Height 50mm



### What are double lock casters • total lock casters?

### **Double Lock Casters**



Standard \$150mm

Lowering the lock lever simultaneously locks swivel movement (a) and rotational movement (b) of the casters.

### Total Lock U-Shaped Model



Standard **φ**150mm

The following 2 locking patterns are engaged by raising and lowering the lock lever.

- (1) Simultaneously locks movements (2) and (3) for all 4
- ② Locks movement A of only 1 caster. This stretcher is useful for transporting patients in straight lines over long distances, e.g. in hospital hallways.

